

Statistics Report for January 2014

Outcome Based Funding Model

There are 2 key components that we will be required to meet to receive the full ministry funding envelope we are eligible to receive. These are: **Increased Earnings and Increased Employment**. The report below demonstrates the targets set by the Manitoulin-Sudbury DSB that need to be met.

Increased Earnings

Average Amount of Employment Earnings

In 2012, the average monthly earnings for employed Ontario Works participants were \$799.50 per month. The highest month being October at \$869.55 and the lowest being March at \$660.26.

For the 2013 calendar year the base line target set by the Manitoulin-Sudbury DSB for the average monthly earnings of employed Ontario Works participants is \$677.45 and we hope to increase the average by 2% to \$691.00.

Earnings	2013 Actual	2013 Target
1st Quarter January-March	\$728.49	\$691.00
2nd Quarter April-June	\$683.20	\$691.00
3rd Quarter July-September	\$751.87	\$691.00
4th Quarter October-December	\$819.44	\$691.00

Average Amount of Employment Earnings at EXIT

In 2012, the average amount of earnings at exit for employed Ontario Works participants was \$1,319.79. The highest month being January, at \$1,684.80 and the lowest being February at \$0.00.

For the 2013 calendar year the base line target set by the Manitoulin-Sudbury DSB for the average amount of earnings at exit is set at \$1,100.00 and we hope to increase this number by 10% to \$1,210.00.

Earnings	2013 Actual	2013 Target
1st Quarter January-March	\$1,815.47	\$1,210.00
2nd Quarter April-June	\$1,580.44	\$1,210.00
3rd Quarter July-September	\$1,506.11	\$1,210.00
4th Quarter October-December	\$2,049.62	\$1,210.00



Increased Employment

Percentage of Caseload with Employment Income

In 2012, the percentage of clients employed while receiving Ontario Works was 11%. The highest month being July, at 14.08% and the lowest being December at 9.39%.

For the 2013 calendar year the base line target set by the Manitoulin-Sudbury DSB for the percentage of clients employed while receiving Ontario Works is 11% and we hope to increase the number of clients working by 5% to 11.6% for 2013.

Earnings	2013 Actual	2013 Target
1st Quarter January-March	10.35%	11.6%
2nd Quarter April-June	10.40%	11.6%
3rd Quarter July-September	13.55%	11.6%
4 th Quarter October-December	14.01%	11.6%

Percentage of Cases Exiting Due to Employment

In 2012, the average percent of clients exiting Ontario Works due to employment was 28.09%, the highest month being July at 46.00% and the lowest being January at 2.94%.

For the 2013 calendar year the base line target set by the Manitoulin-Sudbury DSB for the number of clients exiting Ontario Works due to employment has been set at 13% and we hope to increase the number of clients exiting due to employment by 8% to 14% for 2013.

Earnings	2013 Actual	2013 Target
1 st Quarter January-March	26.25%	14%
2 nd Quarter April-June	33.02%	14%
3 rd Quarter July-September	37.61%	14%
4th Quarter October-December	20.83%	14%

Employment Subsidy Program

In an attempt to increase our client's average earnings and clients exiting to employment, the employment staff will continue to promote our employment program to prospective employers. The Enhanced Job Placement Program (EJP) is subsidized program that assists our disadvantaged participants in obtaining and maintaining employment. We would like to continue to remind the Municipalities within the Manitoulin-Sudbury DSSAB area that they may want to consider utilizing this program when they consider hiring additional staff.



January 2014: New and Active Employment Subsidy Placements

Employment Subsidy Placements	Total
Number of <u>NEW</u> Employment Subsidy Placements	0
Number of ACTIVE Employment Subsidy Placements	
TOTAL Employment Subsidy Placements – Year to Date	

January 2014: Deferrals/Restrictions/ODSP Participating

Deferrals/Restrictions/ODSP Participating	Total
Number of Participants Deferred	194*
Number of Participants with Restrictions	103
Number of ODSP Clients Participating	24

*It should be noted that a few of these participants still volunteered to participate. As we continue to maintain lower caseloads, we note that a higher percentage of our participants have reasons for restrictions.



Employment Ontario

The Manitoulin-Sudbury DSB began offering Employment Ontario Services effective August 1st, 2010. The new employment service model will provide clients with a single, enhanced point of access to services that are customer-focused, flexible and responsible to local community needs. Employment Ontario offers help to those who are unemployed get training, skills and experience to achieve their goals. The program connects people looking for work with employers looking for workers.

April 2013 to January 2014

Employment Ontario Caseload	January 2014	YTD-from April 1, 2013	Provincial Target
Number of new participants	4	54	N/A
Number of people using the Resource Centre	102	1572	N/A
Intake in Assisted Services	68	68	100
Employed/Career Path	41%	41%	69%
Training/Education	53%	53%	10%
Customer Satisfaction	98%	98%	85%

Training Available To OW Participants

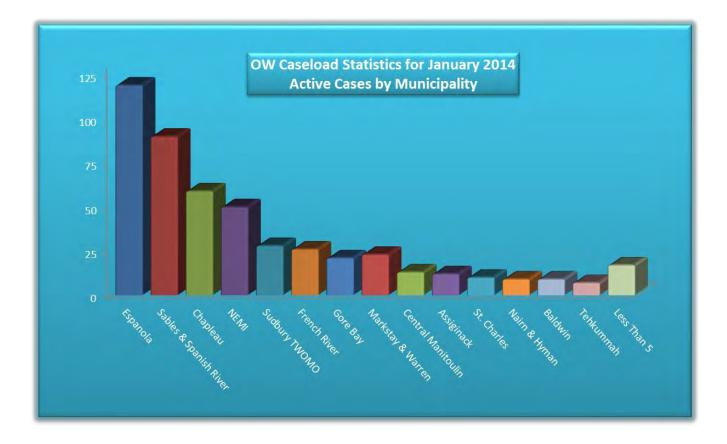
As a result of the provincial decision to end the enhanced community placement funding the Ontario Works department has redirected its energy from Community Placements to providing in house training to participants. We currently offer the following training to participants:

- Emergency First Aid
- First Aid / CPR
- WHMIS
- Chainsaw Certification
- Smart Serve
- True Colours
- Boater Safety
- Team Excellence
- Service Excellence
- Communication Excellence
- Overcoming Negativity
- Ethical Excellence
- Automated External Defibrillation Course
- The Poverty Game
- Follow Your True Colours to the Work you Love
- Safe Food Handling
- Traffic Protection Training

These sessions are normally scheduled on a monthly basis and there should be a **session near your municipality each month**. This training has been made available, free of charge, to member municipalities who have in turn provided the DSSAB with a free meeting place for the sessions.



210 boul Mead Blvd Espanola, ON P5E 1R9 Telephone/Téléphone: (705) 862-7850 Fax/Télécopieur: (705) 862-7805 http://www.msdsb.net





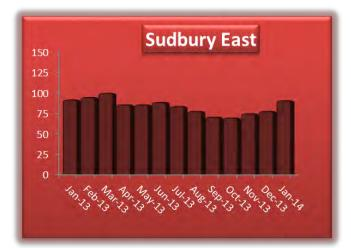
210 boul Mead Blvd Espanola, ON P5E 1R9 Telephone/Téléphone: (705) 862-7850 Fax/Télécopieur: (705) 862-7805 http://www.msdsb.net

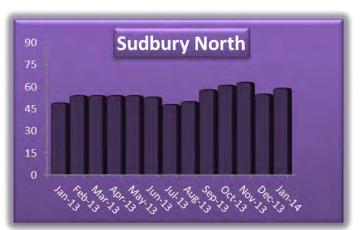


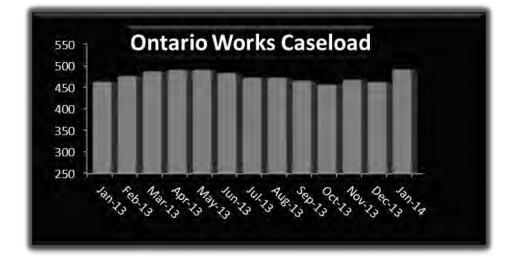














210 boul Mead Blvd Espanola, ON P5E 1R9 Telephone/Téléphone: (705) 862-7850 Fax/Télécopieur: (705) 862-7805 http://www.msdsb.net

